FACTSHEET

As at 31 December 2021



Generating a more sustainable future



COMPANY OVERVIEW

NextEnergy Solar Fund Limited is a specialist solar power renewable energy investment company, listed on the premium segment of the London Stock Exchange. As at 31 December 2021 the Company has completed and announced 99 separate acquisitions of solar projects (and a private equity investment) with a total capacity installed¹ of 865MW and total invested capital of approximately £1.03b.





Performance Highlights

Financial Highlights

NAV per ordinary share as at 31 December 2021

04

(30 September 2021: 103.1p)

Cash dividend cover (pre-scrip dividends) for the period ended 30 September 2021

(30 September 2020: 1.2x)

Operational Highlights

Total installed capacity as at 31 December 2021³

865**m**w

(30 September 2021: 865MW)

Operating solar assets as at 31 December 2021

(30 September 2021: 99)

DIVIDEND TARGET

Targeting a total dividend of 7.16p per ordinary share in respect of the year ending 31 March 2022

Investment Policy

NESF's investment objective is to provide ordinary shareholders with attractive risk-adjusted returns, principally in the form of regular dividends, by investing in a diversified portfolio of primarily UK-based solar energy infrastructure assets.

The Company has an investment limit of up to 30% of the Company's GAV in solar assets outside the UK. Currently, the non-UK investment represents 13% of GAV.

The Company is currently advancing a pipeline of UK investment opportunities, international investment opportunities and battery storage opportunities to complement the portfolio and diversify asset-specific and market risks.

Ordinary shareholders' NAV as at 31 December 2021

£615m

(30 September 2021: £607m)

Financial debt gearing as at 31 December 2021¹

6%

(30 September 2021: 26%)

Total electricity generation for the period ended 31 December 2021

622GWh

(31 December 2020: 623GWh)

Generation above budget for the period ended 31 December 2021



(31 December 2020: 8.1%)

DIVIDEND PAYMENTS Quarterly (June, September, December, March)

Portfolio Highlights

NESF established a £100m Joint Venture Partnership ("JVP"), with a leading battery storage specialist in the UK. During the current year, the JVP signed its first acquisition of a 50MW ready-to-build, standalone battery, located in Fife, Scotland.

South Lowfield (50MW), a long-term PPA backed asset, was energised during the current year. Four rooftop assets (0.7MW cumulative capacity) were also added to the portfolio.

A \$50m commitment in NextPower III (an international solar private equity vehicle) was made during the current year.

Target dividend per ordinary share for the year ending 31 March 2022

7.16p

(31 March 2021: 7.05p)

Ordinary shareholder annualised total return since IPO

6.5%

(30 September 2021: 6.2%)

ESG Highlights

Tonnes of CO₂e emissions avoided for the period ended 30 September 2021²

229,000

(30 September 2020: 237,500)

UK homes powered for one year²

299,000

(30 September 2020: 306,800)

MANAGEMENT FEES

1.0% up to £200m 0.9% between £200m-£300m 0.8% greater than £300m (Based on NAV to ordinary shareholders)

Shareholder/NAV Return

For the guarter ended 31 December 2021, the ordinary shareholder total return was 3.6% and the NAV total return was 3.0%.

As at 31 December 2021, NESF has achieved an ordinary shareholder total return since IPO of 50.0% and a NAV total return since IPO of 52.8%.

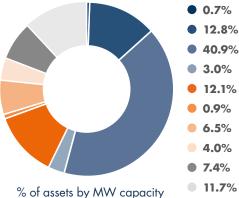
The annualised ordinary shareholder total return since IPO was 6.5% and annualised NAV total return since IPO was 6.8%.

¹ Excludes the £200m preference shares 2 www.greeninvestmentgroup.com/green-impact/green-investment-handbook 3 Excludes share in private equity vehicle [NextPower III]

Snapshot of Our Diversified Portfolio

As at 30 September 2021

By RPI-linked Subsidy/PPA



0.7% 2.0 ROCs 12.8% 1.6 ROCs **40.9%** 1.4 ROCs 1.3 ROCs 3.0% 12.1% 1.2 ROCs 0.9% 1.4 NIROCs 6.5% FiTs UK **4.0**% FiTs Italy Subsidy-free

Long-term PPA

ROCs/NIROCs

PPA

FiTs

Merchant

- Wholesale

Embedded

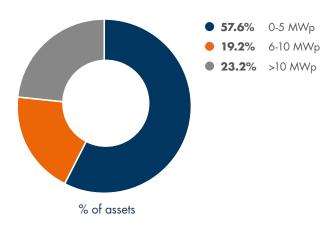
Benefits

Other

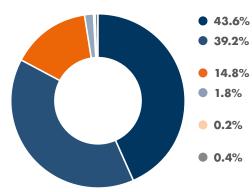
Merchant - Fixed

39.2%

By Installed Capacity

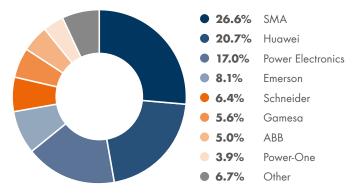


By Revenue Type



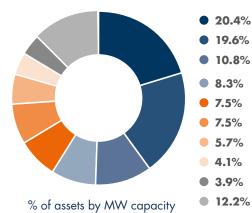
% of total revenue for the period ended 30 September 2021

By Inverter Manufacturer



% of assets by MW capacity

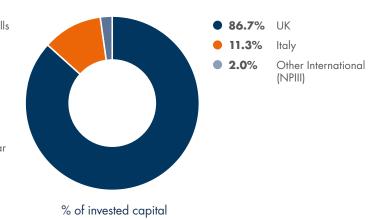
By Solar Module Manufacturer



Hanwha Q Cells TRINA

- Yingli
- REC
- Jinko Solar
- LDK Solar
- Canadian Solar
- BYD
- Renesola
- Other

By Location



Corporate Information

Investment Manager and Adviser

NextEnergy Capital IM Limited and NextEnergy Capital Limited, both members of the NextEnergy Capital Group ('NEC Group'), act as Investment Manager to the Company and Investment Adviser to the Investment Manager, respectively. The NEC Group is a specialist leading solar investment manager and asset manager focused on the solar energy sector.



As at 31 December 2021, the NEC Group provides operating asset management, monitoring, technical due diligence and other services to over 1,300 utility-scale solar power plants with an installed capacity in excess of 2.2GW. Its asset management clients include solar funds (in addition to the Company), banks, private equity funds and other specialist investors.

The Company NextEnergy Solar Fund Limited

Registered Office:

1 Royal Plaza Royal Avenue St Peter Port Guernsey GY1 2HL

Registered no.: 57739 LEI: 213800ZPHCBDDSQH5447 Ordinary Share ISIN: GG00BJ0JVY01 Ordinary Share SEDOL: BJ0JVY0 London Stock Exchange Ticker: NESF www.nextenergysolarfund.com **ir@nextenergysolarfund.com**

Directors

Kevin Lyon, Chairman Vic Holmes, Senior Independent Director Patrick Firth Joanne Peacegood Josephine Bush (All non-executive and independent)

Investment Manager

NextEnergy Capital IM Limited

1 Royal Plaza Royal Avenue St Peter Port Guernsey GY1 2HL

Investment Adviser

NextEnergy Capital Limited

20 Savile Row London W1S 3PR ir@nextenergycapital.com

Company Secretary and Administrator

Apex Funds and Corporate Services (Guernsey) Limited

1 Royal Plaza Royal Avenue St Peter Port Guernsey GY1 2HL **nextenergy@apexfs.com**

Independent Auditor

KPMG Channel Islands Limited

Glategny Court Glategny Esplanade St Peter Port Guernsey GY1 1WR

Registrar

Link Market Services (Guernsey) Ltd

Mont Crevelt House Bulwer Avenue St Sampson Guernsey GY2 4LH

Legal Advisers

As to UK Law Stephenson Harwood LLP

1 Finsbury Square London EC2M 7SH

As to Guernsey Law Carey Olsen (Guernsey) LLP

PO Box 98 Carey House Les Banques St Peter Port Guernsey GY1 4BZ

Sponsor & Joint Broker Cenkos Securities plc

6, 7, 8 Tokenhouse Yard London EC2R 7AS

Joint Broker

RBC Capital Markets Ltd (appointed 8 November 2021)

100 Bishopsgate

London EC2Ň 4AA

Media and Public Relations Adviser

Camarco

107 Cheapside London EC2V 6DN **nesf@camarco.co.uk**

Principal Bankers

Barclays Bank plc

6/8 High Street St Peter Port Guernsey GY1 3BE

Important Information

This Factsheet was approved for issue in accordance with section 21 of the Financial Services and Markets Act 2000 by NextEnergy Capital Limited, authorised and regulated by the Financial Conduct Authority (FCA). This document is not and should not be construed as an offer to sell or the solicitation of an offer to purchase or subscribe for any investment. The document is intended for information purposes only and does not constitute investment advice. It is important to remember that past performance is not a guide to future performance. Furthermore, the value of any investment or the income deriving from them may go down as well as up and you may not get back the full amount invested. The target dividends referred to in this document are targets only and not a profit forecast. There can be no assurance that these targets can be met.

aw